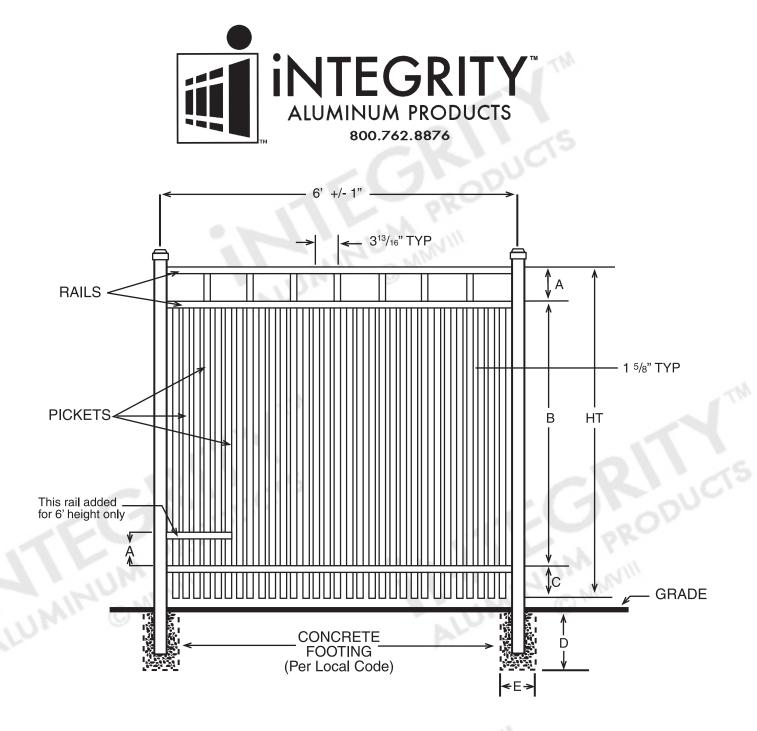


### SANTA MONICA™ CLASSIC

DIMENSIONS					
HT	А	В	С	D	E
3'	6"	24½"	5½"	Per Loca	al Code
3½'	6"	30½"	5½"	Per Loca	al Code
4'	6"	36½"	5½"	Per Loca	al Code
5'	6"	48½"	5½"	Per Local Code	
6'	6"	60½"	5½"	Per Local Code	
All Dimensions Are Nominal					

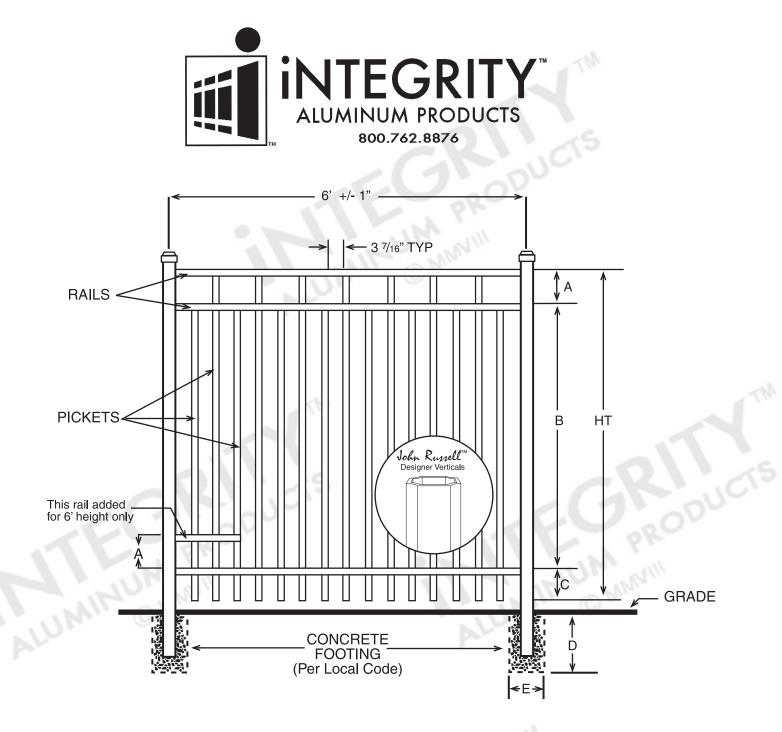
#### **SPECIFICATIONS** RESIDENTIAL 2" x 2" x .060 Wall Posts Available 2" x 2" x .080 Wall 2" x 2" x .125 Wall 21/2" X 21/2" X .100 Wall Horizontal Rails 1<sup>1</sup>/8" x 1" Side Walls .082" **Top Walls** .062" <sup>5</sup>/8" x <sup>5</sup>/8" x .050 Wall **Pickets** 3<sup>13</sup>/<sub>16</sub>" **Picket Spacing** Heights Available 3, 3½, 4, 5 & 6 Ft.



## SANTA MONICA™ CLASSIC EXTREME

DIMENSIONS					
ΗТ	А	В	С	D	E
3'	6"	24½"	5½"	Per Loca	al Code
3½'	6"	30½"	5½"	Per Loca	al Code
4'	6"	36½"	5½"	Per Loca	al Code
5'	6"	48½"	5½"	Per Local Code	
6'	6"	60½"	5½"	Per Local Code	
All Dimensions Are Nominal					

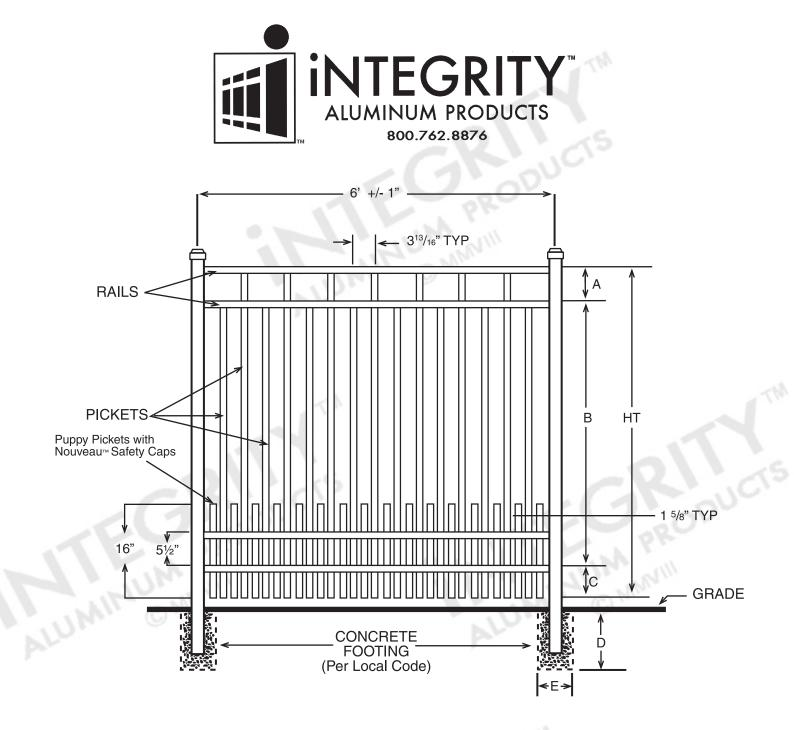
#### **SPECIFICATIONS** RESIDENTIAL Posts Available 2" x 2" x .060 Wall 2" x 2" x .080 Wall 2" x 2" x .125 Wall 21/2" X 21/2" X .100 Wall Horizontal Rails 1<sup>1</sup>/8" x 1" Side Walls .082" Top Walls .062" <sup>5</sup>/<sub>8</sub>" x <sup>5</sup>/<sub>8</sub>" x .050 Wall Pickets 1<sup>5</sup>/8" **Picket Spacing** Heights Available 3, 3½, 4, 5 & 6 Ft.



### SANTA MONICA<sup>™</sup> John Russell<sup>™</sup> Designer Verticals

DIMENSIONS					
НТ	Α	В	С	D	E
3'	6"	24½"	5½"	Per Loca	al Code
3½'	6"	30½"	5½"	Per Loca	al Code
4'	6"	36½"	5½"	Per Loca	al Code
5'	6"	48½"	5½"	Per Loca	al Code
6'	6"	60½"	5½"	Per Loca	al Code
All Dimensions Are Nominal					

SPECIFICATIONS DESIGNER CLASSIC			
Posts Available	2" x 2" x .060 Wall 2" x 2" x .080 Wall 2" x 2" x .125 Wall 2½" X 2½" X .100 Wall		
Horizontal Rails Side Walls Top Walls	1 <sup>1</sup> / <sub>8</sub> " x 1" .082" .062"		
Pickets Picket Spacing	1" x <sup>5</sup> /8" x .062 Wall 3 <sup>7/</sup> 16"		
Heights Available	3, 3½, 4, 5 & 6 Ft.		



# SANTA MONICA<sup>™</sup> CLASSIC w/ PUPPY PICKETS

DIMENSIONS					
НТ	Α	В	С	D	E
3'	6"	24½"	5½"	Per Loc	al Code
3½'	6"	30½"	5½"	Per Loc	al Code
4'	6"	36½"	5½"	Per Loc	al Code
5'	6"	48½"	5½"	Per Loc	al Code
6'	6"	60½"	5½"	Per Loc	al Code
All Dimensions Are Nominal					

- 7 le'			
SPECIFICATIONS RESIDENTIAL			
Posts Available	2" x 2" x .060 Wall 2" x 2" x .080 Wall 2" x 2" x .125 Wall 2½" X 2½" X .100 Wall		
Horizontal Rails Side Walls Top Walls	1 <sup>1</sup> / <sub>8</sub> " x 1" .082" .062"		
Pickets Picket Spacing	$^{5}\!/_{8}$ x $^{5}\!/_{8}$ x .050 Wall 3^13/16" and 1^5/8"		
Heights Available	3, 3½, 4, 5 & 6 Ft.		